UHSE International Journal of Health Sciences and Research

www.ijhsr.org

Original Research Article

Assessment of Risk Factors of Non-Communicable Diseases among Adolescents

Dr. Irfan Mohiuddin¹, Dr. Humaira Ansari²

¹Professor and Centre Head, Allen Career Institute, Thane (West), Mumbai-400601 ²Physiotherapist and Public Health Specialist, Pune

Corresponding Author: Dr. Irfan Mohiuddin

ABSTRACT

Objective: A number of modifiable and non-modifiable risk factors are contributors for noncommunicable diseases. Therefore the objective of the study was to assess the various risk factors associated with non-communicable diseases among adolescents.

Methods: This was a cross sectional study conducted in Mumbai, India. Fifty adolescents in the age group of 13-17 years were included in the study. Data on selected risk factors were collected using a self-administered modified Global School Based Students Health Survey (GSBHS). Anthropometric indicators i.e. height and weight were measured using calibrated instruments and blood pressure was measured using a digital blood pressure apparatus. The World Health Organization (WHO) simplified field tables used by Government of India were used to determine the Body Mass Index (BMI). Systolic and diastolic blood pressure were computed based on age and height of the adolescent.

Results: There was a linear relationship between height, weight, body mass index and systolic and diastolic blood pressure among males and females (p<0.05). A higher percentage of males were prehypertensive, hypertensive as well as overweight and obese as compared to females. The study showed that various risk factors i.e. low physical activity, poor dietary pattern, family history of obesity were present among adolescents.

Conclusion: School based interventions focusing on various risk factors among adolescents and regular physical and medical examinations are required to reduce the morbidity associated with non-communicable diseases. Health education and awareness regarding the risk factors will go a long way in reducing the burden and help in improving life and health outcome.

Key Words: Adolescents, GSHS, Global School Health Survey, Mumbai, risk factors

INTRODUCTION

Unhealthy diet, lack of physical activity, obesity, tobacco use are risk factors for many non-communicable diseases. They have an impact on the individual's health and result in morbidity and mortality.^[1] If these risk factors are eliminated 80% of premature stroke, 80% of type 2 diabetes and 40% of cancers can be prevented.^[2] According the World to Health Organization (WHO) report the various causes of mortality are high blood pressure (13%) tobacco use (9%), high blood glucose (6%), physical inactivity (6%) followed by overweight and obesity (5%). ^[3,4]

Studies show that the prevalence of risk factors of non-communicable diseases is seen from childhood. ^[5] School based data on obesity in India shows a prevalence of 5.6-24% among children and adolescents. ^[6] Overweight and obesity leads to various metabolic disorders and increases the risk of hypertension, cancer, coronary heart disease and stroke. ^[7,8] Sedentary lifestyle and consumption of fast food and reduced intake of fruits and vegetables are the important risk factors of non-communicable diseases. Low fruit and vegetable consumption is estimated to contribute to the development of approximately 31% of coronary heart disease and 11% of ischaemic stroke. ^[9] It is therefore essential to monitor the risk factors at an earlier age to prevent various non communicable diseases. Hence the objective of the study was to assess the various risk factors associated with noncommunicable disease in adolescents.

MATERIALS AND METHODS

This was a cross sectional study conducted at a coaching institute of Mumbai. Permission to conduct the study at the institute was obtained from the head of the department. Prior to the study consent and assent was obtained from parents and students, respectively. Fifty adolescents in the age group of 13-17 years were randomly selected for the study. Data were collected using a self-administered modified Global School Based Students Health Survey (GSBHS). ^[10] It included questions on demographic characteristics. physical activity, dietary behaviour, hygiene, oral health, obesity, tobacco use and protective factors. Anthropometric indicators i.e. height and weight were measured using a calibrated stadiometer and digital weighing machine respectively. Blood pressure was using calibrated digital measured a apparatus with the subject in the sitting position. The WHO simplified filed tables used by Government of India were used to determine Body Mass Index (BMI) in children. Systolic and diastolic blood pressure were computed based on age and height.^[11]

Data were compiled, coded, grouped and analysed using Statistical Package for Social Sciences (SPSS) version 21. Descriptive analysis was used to describe relationship among variables. Fischer's exact test was used to determine the association between the variables, correlation and regression analysis was done to check the relationship between the variables. Statistical significance was established at p<0.05.

RESULTS

The total number of adolescents who participated in the study was 50, of which 40% were males and 60% were females. Twenty two percent were in the age group of 13-15 years and seventy eight percent were in the age group of 16-17 years. Table 1 gives the mean of height, weight, BMI, systolic blood pressure (SBP) and diastolic blood pressure (DBP) for males and females respectively. Mean height, weight, BMI and diastolic blood pressure were not statistically significant whereas mean systolic blood pressure showed a statistical significance between males and females (p<0.05).

 Table 1: Mean of height, weight, BMI, systolic and diastolic

 blood pressure (n=50)

Variables	Males	Females	p value
Height	168 ± 9.03	58.78 ± 12.08	0.264
Weight	156.1 ± 5.69	48.19 ± 6.57	0.422
BMI	20.8 ± 3.6	19.7 ± 2.7	0.435
Systolic BP	113.5 ± 12.68	101.6 ± 12	< 0.05*
Diastolic BP	70.5 ±7.59	67.3 ± 5.8	0.088
*significant			

Table 2 shows that 20% boys and 30% girls were underweight, 40% boys and 54% girls were in the normal category whereas 25% of boys and 16% girls were overweight. Two percent boys were obese. When asked about description of their body weight (Subjective) almost half of the adolescents said that they had a normal body weight. Thirty percent boys said that they were underweight, whereas more females reported to be overweight (27%). Fifty percent boys had normal blood pressure, forty five percent were prehypertensive and five percent in the category of Stage 1 hypertension. Among girls, 83% had normal blood pressure and 17% girls were prehypertensive. Higher percentage of boys were prehypertensive and stage 1 hypertensive as compared to girls (p<0.05).

BMI	Males	Females
	n (%)	n (%)
Underweight	5 (20)	9 (30)
Normal	8 (40)	16 (54)
Overweight	5 (25)	5 (16)
Obese	2 (10)	0 (0)
Blood Pressure		
Normal	10 (50)	25 (83)
Prehypertensive	9 (45)	5 (17)
Stage 1 hypertension	1 (05)	0 (0)
Fischer's exact test-0.0)17*	
*significant		

 Table 2: BMI and blood Pressure of adolescents (n=50)

Figure 1 shows a linear relationship between height and systolic and diastolic blood pressure. The correlation coefficient for relationship between height and SBP in males was 0.38and DBP was 0.32 with significant p value (p<0.05).

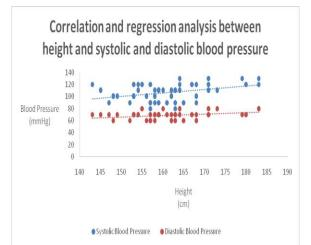


Figure 1: Correlation and regression analysis between height and systolic and diastolic blood pressure

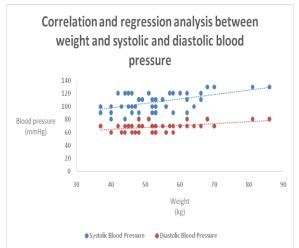


Figure 2: Correlation and regression analysis between weight and systolic and diastolic blood pressure

Figure 2 shows a linear relationship between weight and systolic and diastolic

blood pressure. The correlation coefficient for relationship between weight and SBP in males was 0.53 and DBP was 0.44 with significant p value (p<0.05).

Figure 3 shows a linear relationship between body mass index and systolic and diastolic blood pressure. The correlation coefficient for relationship between height and SBP in males was 0.35 and DBP was 0.29 with significant p value (p<0.05).

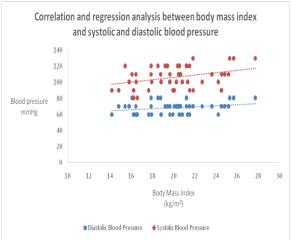


Figure 3: Correlation and regression analysis between body mass index and systolic and diastolic blood pressure

Physical activity

This section included questions on physical activity. Physical activity included stretching exercises such as toe touching, bending, leg stretching, knee aerobic exercises such as running, fast walking, dancing, cycling. The findings showed, 16% adolescents did stretching exercises and 40% adolescents were involved in aerobic exercises. About 12% of students spent time in sitting activities like watching television, sitting on the computer, talking with friends or other sitting activities for 3 or more hours. Females (17%) spent more time than males (5%) in sitting activities. Fifty percent were involved in sports activity, 46% were taught to develop a physical activity plan and were taught about injury 70% prevention during physical activity. More than half (70%) were taught of the benefits physical activity. Twenty percent of exercised specifically to lose weight and 6% adolescents slept less than 8 hours per day (Table 3).

C.,	Table 5: Physical a			
Sr.	Questions	Male	Female	Total
No.		n (%)	n (%)	n (%)
1	During the past 7 days, stretching exercises, such as	03 (15)	05 (17)	8 (16)
	toe touching, knee			
	bending, or leg			
	stretching for at least 60 minutes a day			
2	During the past 7	10 (50)	10 (33)	20(40)
	days, aerobic	- ()	- (/	
	exercises, such as			
	running, fast walking, dancing,			
	and cycling for at			
	least 60 minutes a			
	day?			
3	More than 3 hours of	01 (05)	05 (17)	06(12)
	sitting activity like watching TV,			
	playing video			
	games, or using			
	computer on an			
	average school day			
4	Involved in sports activity at the school	12 (60)	13 (43)	25(50)
	or the community			
	level			
5	Taught in class to	06 (30)	17 (57)	23(46)
	develop a physical			
6	fitness plan Taught in class	05 (25)	16 (53)	21(42)
0	Taught in class about preventing	03 (23)	10 (33)	21(42)
	injury during			
	physical activity			
7	Taught in class	13 (65)	22 (73)	35(70)
	about the benefits of physical activity			
8	Exercised in the last	06 (30)	04 (16)	10(20)
0	30 days to lose	00 (30)	04(10)	10(20)
	weight or to keep			
	from gaining weight			
9	Less than 8 hours of	02 (10)	01 (3)	03(06)
	sleep per day			

Table 3:	Physical	activity	in adolescents	
			in addiebeeneb	

Dietary behaviour

Table 4 shows the dietary pattern of adolescents. The findings of the study showed that only 14% adolescents consumed fruits every day. The adolescents were asked about addition of extra salt in food where 38% reported that they never added extra salt in food in the past 30 days. Consumption of fast food was observed in 38% among which majority was males. This was observed in all males. Forty four percent never skipped breakfast in the past 30 days and twenty eight percent adolescents ate more to gain weight.

Hygiene

Ninety percent adolescents washed hands before eating and ninety two percent

washed hands after using toilet, among which majority were females (Table 5).

	Table 4: Dietary behaviour					
Sr.	Questions	Male	Female	Total		
No.		n (%)	n (%)	n (%)		
1	During the past 30 days, ate fruits	03 (15)	04 (13)	07(14)		
	everyday					
2	During the past 30	06 (30)	13 (43)	19(38)		
	days, never added extra					
	salt (table salt) in your food					
3	During the past 7 days,	11 (55)	08 (27)	19(38)		
5	ate fast foods like	11 (55)	08 (27)	19(30)		
	pizza, burger, sandwich					
	etc. more than 2-3					
	times					
4	During the past 30	09 (45)	13 (43)	22(44)		
	days, never skipped					
	breakfast					
5	During the past 30	09 (45)	05 (33)	14(28)		
	days, ate more food,					
	more calories, or food					
	high in fat to gain					
	weight					

Table 4: Dietary behaviour

Table 5: Hygienic practices

Sr. No.	Questions	Male n (%)	Female n (%)	Total n (%)
1	During last 30 days, washed your hands always before eating	17 (85)	28 (93)	45(90)
2	During last 30 days, washed your hands always after using the toilet or latrines	18 (90)	28 (93)	46(92)

Oral health

Twelve percent adolescents missed school because of tooth ache and 14% had difficulty in biting food. In the past one year 10% adolescents visited the dentist for check-up or any other dental problem. Only 14% adolescents reported to have excellent health of teeth. The rest considered the health of their teeth as average or poor (Table 6).

Table	6:	Oral	Health

Sr.	Questions	Male	Female	Total
No.		n (%)	n (%)	n (%)
1	During the past 12 months, missed school or classes because of tooth ache	03 (15)	03 (10)	06(12)
2	Difficulty in biting hard food	01 (05)	06 (20)	07(14)
3	In the past one year, visit to the dentist for a check-up, exam, tooth cleaning, or other dental work	02 (10)	03 (10)	05(10)
4	Health of your teeth as excellent (Subjective)	04 (20)	03 (10)	07(14)

Tobacco Use

Table 7 shows the data on the smoking habits of adolescents aged 13 to 17 years, to find out the percentage of current smokers and history of smoking among family members. It was found that 5% males and 3% females smoked cigarette in the past 30 days. Overall 14% reported that daily a parent, guardian or relative smokes inside the house and three percent females had a past history of smoking.

Table 7: Tobacco Use

Sr.	Questions	Male	Female	Total
No.		n (%)	n (%)	n (%)
1	In the past 30 days, smoked cigarette	01 (05)	01 (03)	02 (04)
2	Daily anyone smokes inside your home	01 (05)	06 (20)	07 (14)
3	Smoked in the past	0 (0)	01 (03)	01 (02)

Obesity

Fifty six percent adolescents ate within duration of less than 5 hours every day and 12% reported that there is family history of obesity. The adolescents were asked to categorize their lifestyle as sedentary, moderate or active lifestyle for which 50% said that their lifestyle was active. Sixteen percent said that they consumed more food when angry, sad or frustrated (Table 8).

able	8:	Obesity

	Table 8: Obesity						
Sr.	Questions	Male	Female	Total			
No.		n (%)	n (%)	n (%)			
1	Eating food in less	07 (35)	21 (70)	28 (56)			
	than 5 hours						
2	Obesity run in family	05 (25)	01 (03)	06 (12)			
3	Active lifestyle	06 (30)	19 (63)	25 (50)			
	(Subjective)						
4	Eating in response to	04 (20)	04 (13)	08 (16)			
	anger, sadness,						
	frustration						

Protective factors

Protective factors are those factors that protect the adolescents from negative health outcomes. Bond with parents play a major role and is an important protective factor. In this study results showed that almost 52% parents supported their children, 78% paid attention and were there to listen to their problems, 58% had open communication and 44% spent time with their children. In all categories, the percentage was high among females as compared to males (Table 9).

Table 0. Dustastive fastan

	Table 9: Prot	ective facto	ors	
Sr.	Questions	Male	Female	Total
No.		n (%)	n (%)	n (%)
1	During the past 30	10 (50)	16 (53)	26 (52)
	days, parents or guardians support or encourage you always			
2	During the last 30 days, parents or guardians give you attention and listen to you always	13 (65)	22 (73)	35 (70)
3	During the past 30 days, parents or guardians have open communication with you always	08 (40)	21 (70)	29 (58)
4	During the past 30 days, parents or guardians spend time with you always	08 (40)	14 (47)	22(44)

DISCUSSION

The presence of various risk factors right from an early age increases the incidence and prevalence of noncommunicable diseases in future. Therefore the study was conducted to identify these risk factors among adolescents in the age group of 13-17 years.

The study showed that there was a statistical significant difference between the mean systolic blood pressure of males and females similar to the findings of the study conducted in Delhi among adolescents.^[5] Mean values of height, weight, body mass index, systolic and diastolic blood pressure were higher among males as compared to females similar to the findings of a study done in Southern India.^[12] Like other studies, this study also showed that there is a linear relationship between height, weight and body mass index and systolic and diastolic blood pressure among males and females and males had higher blood pressure as compared to females. ^[12-14] This could be explained because males are heavier and taller as compared to females. These findings suggest that measurement of blood pressure should be included as part of medical examination of adolescents as it is an important predictor of hypertension in adulthood.

Like other studies higher a percentage of females were underweight and a higher percentage of males were overweight and obese. ^[5,6,15,16] The study showed that boys are more physically active than girls similar to the findings of the report by WHO and also by other studies. [3,15] Girls were involved more in sitting activities as compared to boys. The overall percentage of physical activity in adolescents was low. School based physical activity is essential to improve the overall well-being. Lack of physical activity may increase the prevalence of musculoskeletal diseases problems as well as like hypertension, cardiovascular diseases and diabetes. $^{\left[17,18\right] }$

The dietary pattern showed that only 14% adolescents consumed fruits daily. The percentage of fruit consumption is low similar to other studies. ^[5,19,20] Less intake of fruits deprives the body of the vitamins and antioxidants. The findings of the study also showed that the fast-food consumption was high among boys as compared to girls. It also leads to weight gain in children and also increases the risk of hypertension and [19-22] diabetes. More than half the adolescents (56%) skipped breakfast. Hand washing practice was seen in majority (90%). The oral health of majority of adolescents was reported to be good as poor oral health has a link with diseases like diabetes, hypertension and cardiovascular problems.^[23] The percentage of smokers in the past 30 days was 4% and those exposed to passive smoking was 14%. This highlights the fact that adolescents are at a risk of non-communicable diseases if not [24] through active but passive smoking. Family history of obesity was seen in 12% pointing to the fact that non modifiable risk factors also play an important role in contributing to non-communicable diseases. When asked about their description of body weight majority of the girls said they were overweight similar to the results of the Health Behaviour in School-Aged Children study. ^[23] The study also showed that females spent more time with parents and had good communication unlike males. The present study is one of the few studies that helped in identifying the various risk factors for non-communicable diseases among the adolescents. Future studies can be done using a larger sample size as the study sample was not representative of the population. The findings of this study indicate that it is essential to target the adolescent age group and focus on health education, awareness and health promotion through school based programs by focusing on a balanced diet, hygienic practices, promoting physical activity in schools and also concentrating on non-modifiable risk factors like family history of obesity so that healthy behaviour and practices are inculcated from childhood.

CONCLUSION

Risk factors of various noncommunicable diseases are present in adolescents. Targeting this group is essential for health promotion, health education and to provide early intervention through school based programs, policies and parent support which in turn will help in reducing the burden of non-communicable diseases in the future generations.

REFERENCES

- Global Health Observatory Data. World Health Organization. Available from: www.who.int/gho/en/. [Last accessed on 24th May 2018].
- Chronic diseases and health promotion. World Health Organization. Available from: www.who.int/chp/chronic_disease_report/part1/en /index11.html. [Last accessed on 24th May 2018].
- 3. Global recommendations on physical activity for health. Geneva World Heal Organ. 2010:60. doi:10.1080/11026480410034349. Available from:

https://www.ncbi.nlm.nih.gov/books/NBK30504 9/. [Last accessed on 24th May 2018].

- 4. Global status report. World Health Organization. Available from:
- www.who.int/nmh/publications/ncd_report_full_ en.pdf. [Last accessed on 24th May 2018].
- Singh AK, Maheshwari A, Sharma N, et al. Lifestyle associated risk factors in adolescents. The Indian Journal of Pediatrics. 2006 Oct 1; 73(10):901-6.Bhave S. Obesity and adolescents.

- 6. Aggarwal T, Bhatia RC, Singh D, et al. Prevalence of obesity and overweight in affluent adolescents from Ludhiana, Punjab. Indian pediatrics. 2008 Jun 17; 45(6):500.
- Freedman DS, Dietz WH, Srinivasan SR, et al. The relation of overweight to cardiovascular risk factors among children and adolescents: the Bogalusa Heart Study. Pediatrics. 1999 Jun 1; 103(6):1175-82.
- Khatib O. Noncommunicable diseases: risk factors and regional strategies for prevention and care. East Mediterr Health J. 2004 Nov;10(6):778-88.
- Promoting fruit and vegetable consumption around the world. World Health Organization. Available from:www.who.int/dietphysicalactivity/fruit/en/i ndex2.html. [Last accessed on 24th May 2018].
- Global School Based Student Health Survey. Available from: www.who.int/ncds/surveillance/gshs/en/. [Last accessed on 24th May 2018].
- 11. Rashtriya Bal Swasthya Karyakram Operational Guidelines, Ministry of Health & Family Welfare Government of India (2013). Available from:

http://nhm.gov.in/images/pdf/programmes/RBS K/Operational_Guidelines/Operational%20Guid elines_RBSK.pdf. [Last accessed on 24th May 2018].

- 12. Sayeemuddin M, Sharma D, Pandita A, et al. Blood pressure profile in school children (6–16 years) of Southern India: a prospective observational study. Frontiers in pediatrics. 2015 Mar 31; 3:24.
- 13. He Q, Ding ZY, Fong DY, et al. Blood pressure is associated with body mass index in both normal and obese children. Hypertension. 2000 Aug 1; 36(2):165-70.
- 14. Debnath S. BMI is a better indicator of cardiac risk factors, as against elevated blood pressure in apparently healthy female adolescents and young adult students: Results from a crosssectional study in Tripura. Indian journal of community medicine: official publication of Indian Association of Preventive & Social Medicine. 2016 Oct; 41(4):292.
- 15. Global School Based Student Health Survey. Country Report, Republic of Mauritius. 2007.

Available from: health.govmu.org/English/Documents/gshsreport .pdf. [Last accessed on 24th May 2018].

- 16. Abarca-Gómez L, Abdeen ZA, Hamid ZA, et al. Worldwide trends in body-mass index, underweight, overweight, and obesity from 1975 to 2016: a pooled analysis of 2416 populationbased measurement studies in 128 · 9 million children, adolescents, and adults. The Lancet. 2017 Dec 16; 390(10113):2627-42.
- Warburton DE, Nicol CW, Bredin SS. Health benefits of physical activity: the evidence. Canadian medical association journal. 2006 Mar 14; 174(6):801-9.
- Lee IM, Shiroma EJ, Lobelo F, et al. Lancet Physical Activity Series Working Group. Effect of physical inactivity on major noncommunicable diseases worldwide: an analysis of burden of disease and life expectancy. The lancet. 2012 Jul 27; 380(9838):219-29.
- 19. Delisle H, World Health Organization. Nutrition in adolescence: issues and challenges for the health sector: issues in adolescent health and development.
- Ahmed J, Rehman SU, Mughal F. Assessment of dietary behavior of high school students of an urban setting in Pakistan. International journal of health sciences. 2016 Oct; 10(4):548.
- Odegaard AO, Koh WP, Yuan JM, et al. Western-Style Fast Food Intake and Cardiometabolic Risk in an Eastern CountryClinical Perspective. Circulation. 2012 Jul 10; 126(2):182-8.
- 22. Francis DK, Van den Broeck J, Younger N, et al. Fast-food and sweetened beverage consumption: association with overweight and high waist circumference in adolescents. Public health nutrition. 2009 Aug; 12(8):1106-14.
- 23. Health Behaviour in School Aged Children (HBSC) Study: key findings from the 2013/2014 survey in the Russian Federation. Available from: www.euro.who.int/en/hbsc-report-2016. [Last accessed on 24th May 2018].
- 24. Nohair SA, Mohaimeed AA, Sharaf F, et al. Risk profile of coronary heart disease among the staff members of Qassim University, Saudi Arabia. International journal of health sciences. 2017 Jan; 11(1):1.

How to cite this article: Mohiuddin I, Ansari H. Assessment of risk factors of non-communicable diseases among adolescents. Int J Health Sci Res. 2018; 8(8):219-225.
